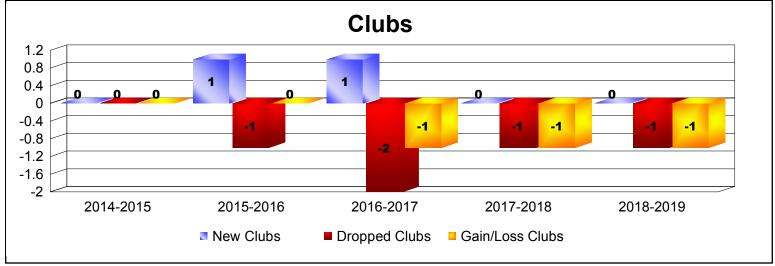
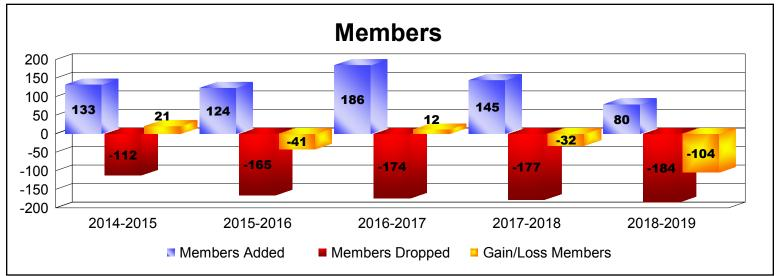
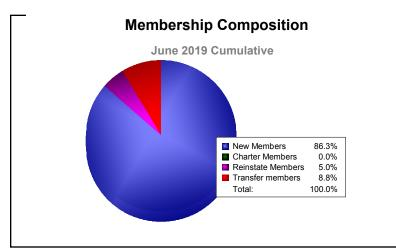
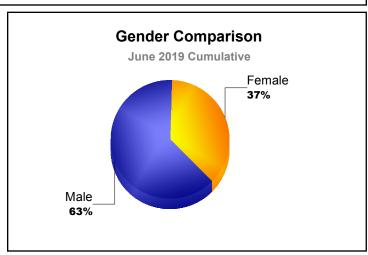
District 5 NW As of June 2019 Cumulative

Year	New Clubs	Dropped Clubs	Gain/ Loss Clubs	New Members	Charter Members	Reinstate Members	Transfer Members	Total Member Added	Total Members Dropped	Gain/ Loss Members
2014-2015	0	0	0	118	1	7	7	133	-112	21
2015-2016	1	-1	0	91	29	3	1	124	-165	-41
2016-2017	1	-2	-1	145	28	7	6	186	-174	12
2017-2018	0	-1	-1	119	0	9	17	145	-177	-32
2018-2019	0	-1	-1	69	0	4	7	80	-184	-104
Average	0	-1	-1	108	12	6	8	134	-162	-29









MBR0065 Page 1 of 1 10/3/2019 3:06:48PM